## AV19003 - Monitoring avocado quality at retail Australian grown Hass, January 2021 - January 2022





Project AV19003 has been funded by Hort Innovation using the avocado research and development levy and funds from the Australian Government.

Figure 1. Percentage acceptable fruit (<10% internal defects) - Australian grown Hass

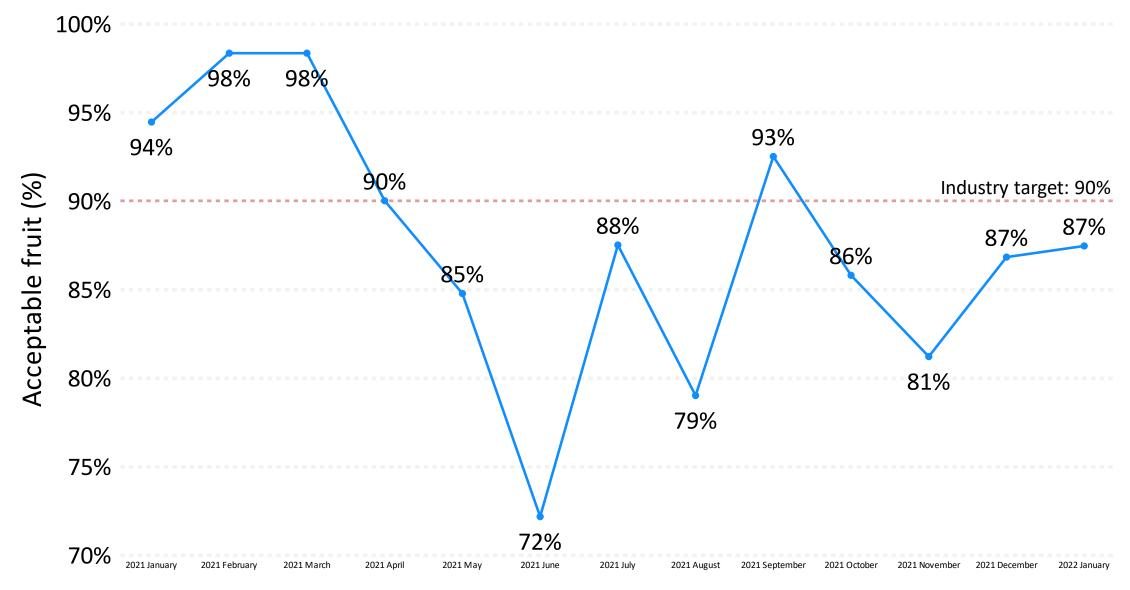


Figure 2. Acceptable fruit (<10% internal defects) by production region - average past 12 months - Hass

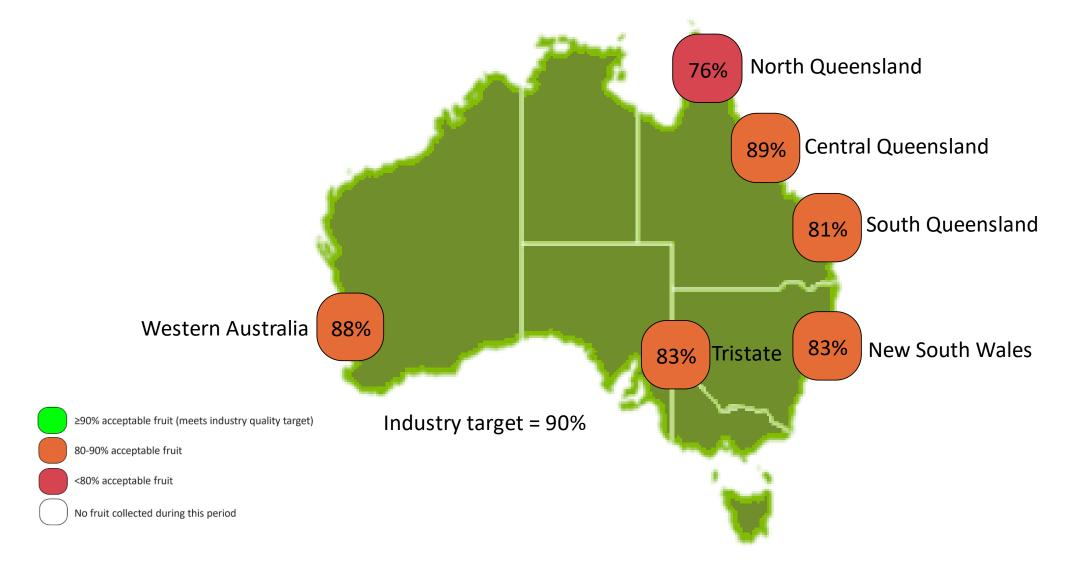


Figure 3. Unacceptable fruit damage by type (>10% internal defects) of Australian grown Hass – average past 12 months

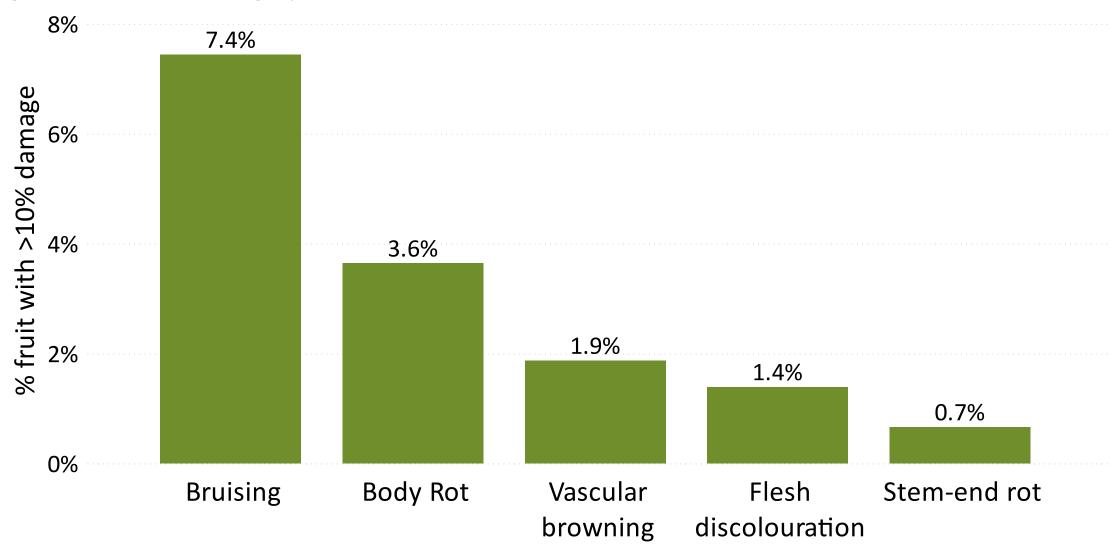


Figure 4. Average fruit age at retail - Australian grown Hass

20 Best Practice (<20 days) 18 16 Fruit age (days) 15 14 14 11 2021 July 2021 June 2021 October 2021 November 2021 December 2022 January

Figure 5. Number of 10-fruit samples collected by production region - Past 12 months - Hass

Production Region	No. Samples Collected
Western Australia	159
North Queensland	44
Central Queensland	35
Unknown	27
Tristate	23
New South Wales	16
South Queensland	12
Total	316